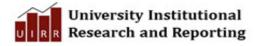


## Average IPEDS Net Price: Peer Comparison

**Bloomington** 

2011 - 2012

Diodiffington		2011 -201	_			
Institution	Avg. Net Price	AGI <\$30K	AGI \$30K - \$48K	AGI \$48K - \$75K	AGI \$75K - \$110K	AGI > \$110K
Indiana University-Bloomington	\$10,899	\$4,726	\$7,435	\$14,634	\$18,614	\$19,701
Purdue University-Main Campus	\$12,969	\$6,410	\$8,832	\$14,860	\$19,355	\$21,163
Michigan State University	\$13,836	\$6,394	\$11,942	\$18,188	\$20,883	\$22,069
University of Nebraska-Lincoln	\$13,890	\$9,972	\$11,071	\$14,710	\$17,730	\$18,376
University of Maryland-College Park	\$14,402	\$7,605	\$11,730	\$16,182	\$19,498	\$20,892
University of Michigan-Ann Arbor	\$14,490	\$5,431	\$7,796	\$12,348	\$18,723	\$23,098
University of Minnesota-Twin Cities	\$14,516	\$9,184	\$10,336	\$14,888	\$19,715	\$22,226
University of Iowa	\$14,928	\$9,132	\$12,328	\$16,228	\$18,513	\$18,967
University of Wisconsin-Madison	\$15,317	\$7,323	\$9,513	\$15,668	\$20,039	\$21,541
University of Oregon	\$15,403	\$11,188	\$12,698	\$16,561	\$20,001	\$20,683
The University of Texas at Austin	\$15,844	\$8,967	\$12,956	\$18,785	\$22,390	\$23,594
University of Kansas	\$16,326	\$12,964	\$15,089	\$18,475	\$19,303	\$20,141
University of Illinois at Urbana-Champaign	\$16,495	\$8,626	\$11,980	\$18,591	\$24,421	\$26,362
University of Colorado Boulder	\$19,991	\$13,934	\$17,118	\$22,183	\$25,159	\$26,631
Ohio State University-Main Campus	\$19,998	\$13,273	\$15,017	\$20,522	\$23,456	\$24,559
Pennsylvania State University-Main Campus	\$22,560	\$18,115	\$19,579	\$24,084	\$28,243	\$29,980



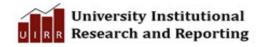


IUPUI 2011 -2012

Institution	Avg. Net Price	AGI <\$30K	AGI \$30K - \$48K	AGI \$48K - \$75K	AGI \$75K - \$110K	AGI > \$110K
University of New Mexico-Main Campus	\$11,001	\$8,400	\$10,483	\$12,956	\$14,170	\$13,787
University of Utah	\$11,246	\$11,555	\$11,876	\$14,154	\$15,878	\$16,666
University of Illinois at Chicago	\$11,932	\$9,813	\$11,155	\$16,208	\$22,899	\$23,462
Wayne State University	\$11,973	\$10,801	\$11,868	\$14,401	\$15,961	\$16,668
IUPUI	\$12,442	\$9,102	\$11,479	\$16,399	\$19,019	\$19,314
University of Louisville	\$12,990	\$8,246	\$9,531	\$14,051	\$16,454	\$16,857
University at Buffalo	\$13,109	\$8,853	\$11,578	\$16,015	\$18,409	\$18,707
University of South Florida-Main Campus	\$13,222	\$8,303	\$9,944	\$13,209	\$16,239	\$17,008
University of Alabama at Birmingham	\$14,296	\$12,457	\$14,208	\$16,444	\$17,543	\$18,152
Virginia Commonwealth University	\$15,838	\$13,672	\$14,505	\$17,862	\$20,334	\$22,434
University of Colorado Denver	\$16,003	\$12,936	\$14,696	\$18,021	\$20,899	\$21,175
University of Cincinnati-Main Campus	\$19,045	\$16,451	\$18,357	\$21,660	\$23,842	\$24,299
Temple University	\$21,012	\$17,796	\$18,236	\$20,620	\$22,648	\$25,027

East 2011 -2012

Institution	Avg. Net Price	AGI <\$30K	AGI \$30K - \$48K	AGI \$48K - \$75K	AGI \$75K - \$110K	AGI > \$110K
Purdue University-North Central Campus	\$7,210	\$4,996	\$7,164	\$11,796	\$13,301	\$13,383
Louisiana State University-Shreveport	\$7,367	\$6,196	\$7,057	\$10,208	\$12,311	\$11,388
Missouri Southern State University	\$8,143	\$6,945	\$8,583	\$9,894	\$9,989	\$10,970
Indiana University-East	\$8,549	\$5,823	\$7,957	\$11,704	\$13,878	\$14,574
University of Michigan-Flint	\$9,494	\$7,028	\$8,427	\$12,518	\$14,376	\$14,326
Auburn University at Montgomery	\$9,690	\$9,611	\$10,105	\$13,572	\$14,564	\$14,615
Indiana University-Kokomo	\$10,058	\$6,852	\$9,731	\$13,552	\$14,845	\$15,643
Indiana University-Southeast	\$10,261	\$7,704	\$10,025	\$14,024	\$15,818	\$15,830
Montana State University-Billings	\$10,628	\$10,799	\$11,592	\$13,849	\$15,209	\$15,224
University of South Carolina-Aiken	\$10,707	\$8,188	\$10,137	\$13,706	\$14,168	\$15,062
University of Wisconsin-Parkside	\$10,925	\$9,430	\$11,088	\$14,725	\$17,168	\$17,293
Minot State University	\$12,124	\$9,457	\$9,547	\$13,160	\$15,067	\$15,656
Eastern Oregon University	\$13,286	\$10,894	\$12,254	\$15,161	\$16,419	\$15,460



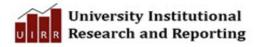


Kokomo 2011 -2012

Institution	Avg. Net Price	AGI <\$30K	AGI \$30K - \$48K	AGI \$48K - \$75K	AGI \$75K - \$110K	AGI > \$110K
The University of Texas of the Permian Basin	\$6,290	\$2,728	\$3,817	\$6,553	\$9,998	\$10,672
Louisiana State University-Shreveport	\$7,367	\$6,196	\$7,057	\$10,208	\$12,311	\$11,388
Missouri Southern State University	\$8,143	\$6,945	\$8,583	\$9,894	\$9,989	\$10,970
University of Alaska Southeast	\$8,827	\$10,515	\$11,528	\$13,508	\$14,267	\$14,267
Auburn University at Montgomery	\$9,690	\$9,611	\$10,105	\$13,572	\$14,564	\$14,615
Indiana University-Kokomo	\$10,058	\$6,852	\$9,731	\$13,552	\$14,845	\$15,643
Montana State University-Billings	\$10,628	\$10,799	\$11,592	\$13,849	\$15,209	\$15,224
Minot State University	\$12,124	\$9,457	\$9,547	\$13,160	\$15,067	\$15,656
Bluefield State College	\$12,389	\$11,137	\$11,188	\$11,571	\$11,921	\$12,225
Eastern Oregon University	\$13,286	\$10,894	\$12,254	\$15,161	\$16,419	\$15,460
Lewis-Clark State College	\$13,485	\$11,503	\$12,272	\$14,775	\$16,034	\$16,441

Northwest 2011 -2012

Institution	Avg. Net Price	AGI <\$30K	AGI \$30K - \$48K	AGI \$48K - \$75K	AGI \$75K - \$110K	AGI > \$110K
California State University-Bakersfield	\$6,781	\$4,791	\$6,495	\$11,041	\$15,767	\$16,203
Nicholls State University	\$7,586	\$6,256	\$7,083	\$9,616	\$11,333	\$12,334
University of Michigan-Flint	\$9,494	\$7,028	\$8,427	\$12,518	\$14,376	\$14,326
Auburn University at Montgomery	\$9,690	\$9,611	\$10,105	\$13,572	\$14,564	\$14,615
California State University-San Marcos	\$9,775	\$6,494	\$8,144	\$11,955	\$17,429	\$18,414
Texas A & M University-Corpus Christi	\$10,218	\$12,287	\$13,270	\$15,221	\$15,066	\$11,905
Purdue University-Calumet Campus	\$10,535	\$8,803	\$9,658	\$14,139	\$15,084	\$14,024
The University of Texas at Tyler	\$10,974	\$5,763	\$7,064	\$12,820	\$16,387	\$17,522
Angelo State University	\$12,741	\$9,900	\$11,246	\$14,034	\$16,365	\$16,611
Indiana University-Northwest	\$13,379	\$11,356	\$12,554	\$17,235	\$18,303	\$18,537
Lamar University	\$16,349	\$15,553	\$16,909	\$19,984	\$21,076	\$21,389





South Bend 2011 -2012

Institution	Avg. Net Price	AGI <\$30K	AGI \$30K - \$48K	AGI \$48K - \$75K	AGI \$75K - \$110K	AGI > \$110K
Nicholls State University	\$7,586	\$6,256	\$7,083	\$9,616	\$11,333	\$12,334
Northern Kentucky University	\$8,404	\$4,640	\$5,715	\$9,832	\$11,729	\$11,936
Southeastern Louisiana University	\$9,055	\$6,907	\$8,415	\$10,863	\$12,235	\$12,327
Augusta State University	\$9,265	\$8,075	\$9,300	\$11,908	\$13,323	\$13,338
Auburn University at Montgomery	\$9,690	\$9,611	\$10,105	\$13,572	\$14,564	\$14,615
Indiana University-Southeast	\$10,261	\$7,704	\$10,025	\$14,024	\$15,818	\$15,830
Indiana University-South Bend	\$10,836	\$8,260	\$10,705	\$14,640	\$16,159	\$16,040
Columbus State University	\$11,027	\$9,965	\$10,846	\$13,903	\$14,362	\$14,817
Emporia State University	\$11,522	\$8,949	\$9,577	\$12,734	\$14,045	\$14,150
IPFW	\$12,481	\$14,123	\$12,978	\$18,027	\$18,657	\$18,657
Salem State University	\$14,057	\$11,312	\$12,276	\$15,972	\$17,669	\$18,813

Southeast 2011 -2012

Institution	Avg. Net Price	AGI <\$30K	AGI \$30K - \$48K	AGI \$48K - \$75K	AGI \$75K - \$110K	AGI > \$110K
Augusta State University	\$9,265	\$8,075	\$9,300	\$11,908	\$13,323	\$13,338
Midwestern State University	\$9,296	\$6,190	\$6,495	\$10,469	\$13,491	\$14,105
University of Michigan-Flint	\$9,494	\$7,028	\$8,427	\$12,518	\$14,376	\$14,326
Auburn University at Montgomery	\$9,690	\$9,611	\$10,105	\$13,572	\$14,564	\$14,615
Indiana University-Southeast	\$10,261	\$7,704	\$10,025	\$14,024	\$15,818	\$15,830
Indiana University-South Bend	\$10,836	\$8,260	\$10,705	\$14,640	\$16,159	\$16,040
Austin Peay State University	\$10,985	\$8,510	\$10,572	\$13,420	\$14,603	\$14,957
Columbus State University	\$11,027	\$9,965	\$10,846	\$13,903	\$14,362	\$14,817
Minot State University	\$12,124	\$9,457	\$9,547	\$13,160	\$15,067	\$15,656
IPFW	\$12,481	\$14,123	\$12,978	\$18,027	\$18,657	\$18,657
University of Southern Indiana	\$12,495	\$9,528	\$11,887	\$15,246	\$16,614	\$17,137
Salem State University	\$14,057	\$11,312	\$12,276	\$15,972	\$17,669	\$18,813

